



WITH SPRING RETURN SAFETY FUNCTION 5 Nm | MODULATED CONTROL





Pictures might not correspond with technical data





NESM24.2-05(S)

NENUTEC spring return damper actuators have been developed to operate and position air dampers of different sizes that perform safety functions. For several application as frost hygiene and smoke control in technical building installations.

- Damper size 1 m²
- Power supply AC/DC 24V
- Control DC 0...10V
- 1 Auxiliary switch (SPDT)
- Shaft dimensions

 \varnothing 10 to 16 mm round / \square 7 to 11 mm square

- Minimum shaft length 40 mm
- Selectable direction of rotation by reversing actuator
- Adjustable angle of rotation (mechanical)
- Actuator with 1000 mm cable connection
- Customer version (on request)

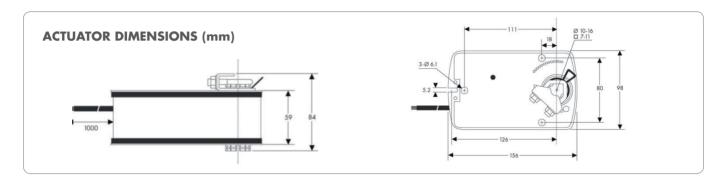
MODEL SELECTION TABLE

Torque	Running time (Power)	(Spring)	Power supply	Auxiliary switch	Model / Type
5 Nm	120 sec	15 sec	AC/DC 24V ± 15%	No	NESM24.2-05
5 Nm	120 sec	15 sec	AC/DC 24V ± 15%	1 x SPDT	NESM24.2-05S





WITH SPRING RETURN SAFETY FUNCTION 5 Nm | MODULATED CONTROL

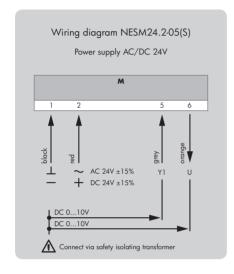


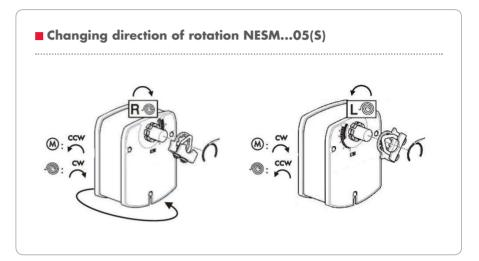
	NESM24.2-05(S)
Torque	5 Nm
Damper size	$1~\mathrm{m}^2$
Shaft dimensions	Ø 10 to 16 mm round / 7 to 11 mm square
Power supply	AC 24V / DC 24V ± 15%
Frequency	50 - 60 Hz
Control signal Y (input)	010 VDC
Feedback position U (output)	010 VDC
Power consumption	
- Operating	7.2 W
- End position	2.5 W
For wire sizing	10 VA
Auxiliary switch rating	3A AC 230V
Parallel operation	yes (review performance data)
Protection class	
Angle of rotation	0° 90° (max. 95°)
Angle of limiting	45° 90° in 5° steps
Weight	1 kg
Life cycle actuator	Min. 60'000 emergency settings
Sound level motor and spring return	M. 45 dB (A) S. 65 dB (A)
IP protection	IP 54 (dust protected & protected against splash water)
Operating temperature	-20°+50° C / IEC 721-3-3
Non-operating temperature	-30°+80° C / IEC 721-3-2
Ambient humidity	5%95% rH non condensing
Maintenance	Maintenance free
Mode of operation	Type I / EN 60730-1
EMC	CE according to 2004/108/EC
Low voltage directive	CE according to 2006/95/EC

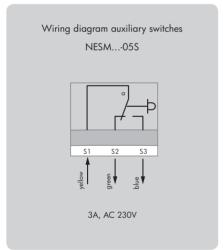




WITH SPRING RETURN SAFETY FUNCTION 5 Nm | MODULATED CONTROL

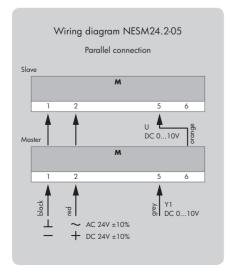






Auxiliary switches

The auxiliary switch for NESM-05S actuator is not adjustable. The switching point for switch $\bf a$ is fixed at 85°.



■ Remark

Parallel connection of maximum five NESM-05(S) actuators is possible. The power consumption and distance between master and slave must be observed.

For more details of installation and commissioning, please observe our mounting instruction manual M-NESM-05(S).



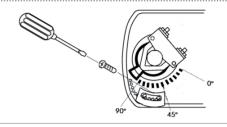


WITH SPRING RETURN SAFETY FUNCTION 5 Nm | MODULATED CONTROL

■ Mechanical limiting angle of rotation NESM...-05 series

Adjustment of mechanical limiter

- 1. Take limiting element and screw delivered with the actuator
- 2. Place limiting element at appropriate position *
- 3. Tighten screw
- * Working range of 90° can be reduced up to 45°.



SAFETY NOTES

- The NE... actuators are not allowed to be used outside the specified field of application as described at the front page of this data sheet.
- Only to be installed by skill educated persons. Any legal regulations or issued by authorities must be observed during installation.
- The NE... actuator may only opened by NENUTEC manufacturer site. Device does not contain any parts that can be replaced by user.
- The electrical connection cable must not be removed from the NE... actuator.
- This actuator includes electrical and electronic components and may not be disposed as household garbage. Please consider the local valid legislation.
- AC 24V 50/60 Hz DC 24V: Connect via safety isolating transformer.
- AC 230V: To isolate from the main power supply, the system must incorporate a device which disconnects the phase conductor (with at least 3 mm contact gap).

/!\ IMPORTANT REMARKS

This actuator includes electrical and electronic components and may not be disposed as household garbage. Please consider the local valid legislation. 24V: Connect via safety isolatica to

AC/DC 24V: Connect via safety isolating transformer. AC 230V: To isolate from the main power supply, the system must incorporate a device which disconnects the phase conductor (with at least a 3 mm contact gap).

Consult NENUTEC representatives for specific requirements and material selections for your intended application. The entire content of this technical datasheet is protected by copyright with all rights

The performance specifications are nominal and conform to acceptable industry standards. NENUTEC shall not be liable for damages resulting from misapplication or misuse of its products.

CUSTOMISED VERSION

NENUTEC offers you actuators in customised versions, e.g. with your own brand name, with colour-coordinated applications and with your particular demand on

Please contact us for further information.

NENUTEC AG

Schachenstrasse 80 CH - 8645 Jona/SG - Switzerland T: +41 55 224 40 60

info@nenutec.com www.nenutec.com Distributor